magma

by Ferréol Babin FLOOR LIGHT



magma one low



magma one high







magma two high

MINERAL. ORGANIC. CLEAR.

From its earthy base to floating illuminated top, magma pulls the elements together into one sculptural centrepiece. An oblong shaped handblown glass globe shines softly onto the strong, angular ceramic base below; whose fat lava glaze bubbles and streaks to reveal its own unique character.

COLOURS+ART. NR

two high

-				
	No. of Concession, Name	ter daff		
			1.	

6303WB



6303WW

shade	smoky grey acetato	smoky grey acetato		
base	black	white		
one low	6300GB	6300GW		
one high	6301GB	6301GW		
two low	6302GB	6302GW		
two high	6303GB	6303GW		
shade	white acetato	white acetato		
base	black	white		
one low	6300WB	6300WW		
one high	6301WB	6301WW		
two low	6302WB	6302WW		

YEAR OF DESIGN

2018

MATERIAL

handblown glass, coloured and ceramic

DIMENSIONS (mm)

one low	410 L × 410 W × 600 H
one high	300 L × 300 W × 690 H
two low	430 L × 410 W × 460 H
two high	380 L × 300 W × 550 H

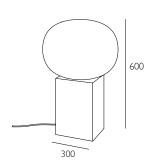
PRODUCT CHARACTERISTICS

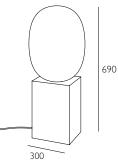
The magma is a masterwork of traditional craftsmanship. Each lamp is handmade and has characteristic features such as irregularities in glass thickness, colour variations, small bubbles or bumps in the glass or the base.

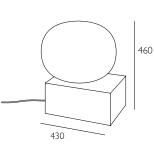
ASSEMBLY REQUIRED Yes.

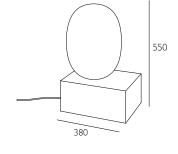
C3.

pulpo









magma one low

BASE

ceramic SHADE handblown glass, coloured CABLE textile, 4000 mm with foot switch and Euro-plug DIMENSIONS (mm) 410L × 410W × 600H

LIGHT SOURCE

Bulb: LED Bulb fitting: E27 240 Volt Dimensions (mm): $\oslash 80 \times 120$ H Power consumption: 7 Watt Voltage (V): 220–240; 50/60 Hz Lifetime: 30000 h Radiation angle: 360° Colour temperature: 2700 K Lumen: 806 Im ES: A⁺⁺ Finish: warm white



UL Version LED Filament fully dimmable max. 7W/120V E26, 2700 K

magma one high

BASE ceramic SHADE handblown glass, coloured CABLE textile, 4000 mm with foot switch and Euro-plug DIMENSIONS (mm) 300 L × 300 W × 690 H

LIGHT SOURCE

Bulb: LED Bulb fitting: E27 240 Volt Dimensions (mm): Ø80 × I 20 H Power consumption: 7 Watt Voltage (V): 220–240; 50/60 Hz Lifetime: 30 000 h Radiation angle: 360° Colour temperature: 2700 K Lumen: 806 Im ES: A⁺⁺ Finish: warm white



UL Version LED Filament fully dimmable max. 7W/120V E26, 2700 K

magma two low

BASE ceramic SHADE handblown glass, coloured CABLE textile, 4000 mm with foot switch and Euro-plug DIMENSIONS (mm) 430 L × 410 W × 460 H

LIGHT SOURCE

Bulb: LED Bulb fitting: E27 240 Volt Dimensions (mm): Ø 80 × 120 H Power consumption: 7 Watt Voltage (V): 220–240; 50/60 Hz Lifetime: 30000 h Radiation angle: 360° Colour temperature: 2700 K Lumen: 806 Im ES: A⁺⁺ Finish: warm white



UL Version LED Filament fully dimmable max. 7W/120V E26, 2700 K

magma two high

BASE ceramic SHADE handblown glass, coloured CABLE textile, 4000 mm with foot switch and Euro-plug DIMENSIONS (mm) 380 L × 300 W × 550 H

LIGHT SOURCE

Bulb: LED Bulb fitting: E27 240 Volt Dimensions (mm): Ø80 × I 20 H Power consumption: 7 Watt Voltage (V): 220–240; 50/60 Hz Lifetime: 30000 h Radiation angle: 360° Colour temperature: 2700 K Lumen: 806 Im ES: A⁺⁺ Finish: warm white



UL Version LED Filament fully dimmable max. 7W/120V E26, 2700 K

CARE INSTRUCTIONS

Regular cleaning and maintenance is important in order to keep your pulpo product looking its best and to prolong its life. Always remove any kind of dirt as soon as possible. We recommend that you first test a small, invisible area to ensure that no colour change or damage arises to the product. Do not use materials for maintenance that contain abrasive agents or are basic, acid or organic.

GLASS CLEANING

For dusting and light cleaning of glass use a soft, dry cloth. For further cleaning gently wipe the surface with a soft cloth wrung in clean water and a non-abrasive commercial glass cleaner. Dry immediately afterwards with a soft, dry and clean cloth. Please note that bubbles, streaks and other variations in size and colour are part of the production process, and not defects of the design or production of handmade glass.

CERAMIC CLEANING

For dusting and light cleaning of ceramic use a soft, dry cloth. For further cleaning gently wipe the surface with a soft cloth wrung in clean warm water. Dry immediately afterwards with a soft, dry and clean cloth.